Cub Scout Den Meeting Outline

Month: July Point of the Scout Law: Trustworthy

Wolf Webelos Arrow of Light Tiger Bear Gather materials for Before the Gather materials for Gather materials for Gather materials for Gather materials for Meeting gathering and other activities, games and have home assignments (if any) ready. Gathering America Maze Opening I Am an American Opening Activity Star String Tag Time Game Business None None None None None items/Take home Closing Respect the Flag Closing After the meeting

Materials:

Gathering: copies of America Maze, pencils

Opening: flag, cards

Activity: red/blue construction paper, Star template, pencils, markers, glue, yarn/string

Games: None

Closing: flag, word strips

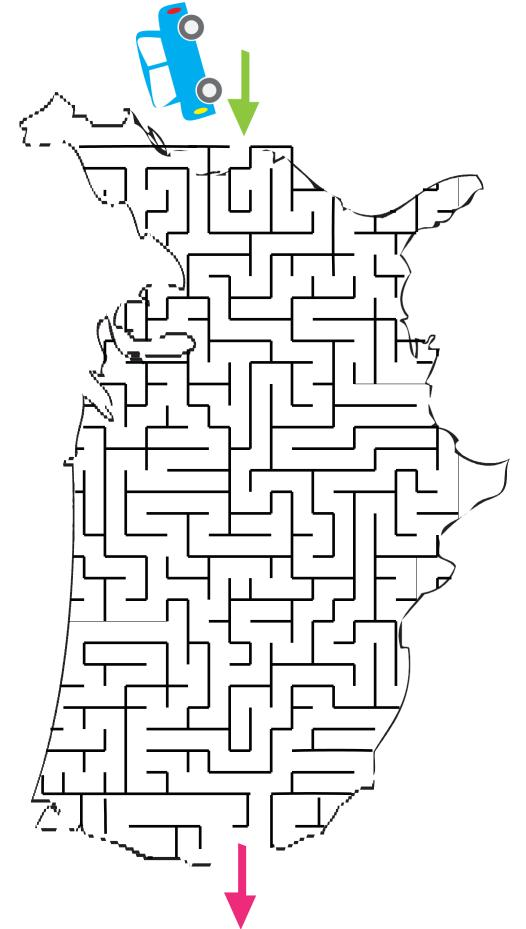
Home assignments: None

Advancement:

Tiger - None

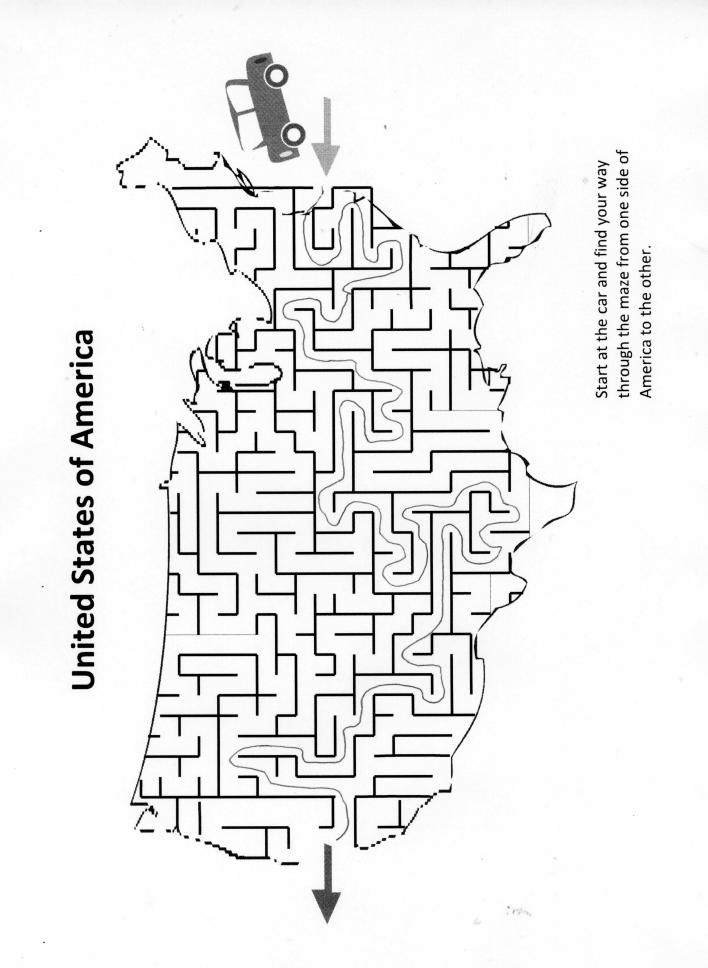
- Wolf None
- Bear None
- Webelos None
- Arrow of Light None

Week: 1



Start at the car and find your way through the maze from one side of America to the other.

United States of America



m

I Am an American

Materials:

Flag

Cub Scout #1:

My country gives me the opportunity to be anything I want to be. I am an American.

Cub Scout #2:



My country means love of freedom, faith in democracy, justice, and equality. I am an American.

Cub Scout #3:

My country believes in the worth of every person. I am an American.

Cub Scout #4:

My country gives us the privilege of saying what we believe. I am an American.

Cub Scout #5:

My country is a democracy, and I have a duty to keep it that way. I am an American.

Cub Scout #6:

My country promises life, liberty, and the pursuit of happiness. I am an American.

Cub Scout #7:

My country is one that we should protect and defend. I am an American.

Cub Scout #8:

My country is the land of the free and the home of the brave. I am an American.

Cubmaster or Den leader: Please join us in saying the Pledge of Allegiance.

I am an American Opening

(word strips to cut)

Cub Scout #1:

My country gives me the opportunity to be anything I want to be. I am an American.

Cub Scout #2:

My country means love of freedom, faith in democracy, justice, and equality. I am an American.

Cub Scout #3:

My country believes in the worth of every person. I am an American.

Cub Scout #4:

My country gives us the privilege of saying what we believe. I am an American.

Cub Scout #5:

My country is a democracy, and I have a duty to keep it that way. I am an American.

Cub Scout #6:

My country promises life, liberty, and the pursuit of happiness. I am an American.

Cub Scout #7:

My country is one that we should protect and defend. I am an American.

Cub Scout #8:

My country is the land of the free and the home of the brave. I am an American.

Star String

Materials:

Construction paper – 1 sheet red, 1 sheet blue Star template (2 templates per sheet) Markers/Crayons String/Yarn – 3 feet per Cub Scout Glue

Instructions:


1. Using the star template as a pattern, cut out as many other stars as you can from the red and blue construction paper.



2. Decorate the stars however you would like to decorate them.




3. Glue the stars to the string by folding the tip of one of the star points over the string.





4. Use your star string as a decoration once the stars have dried.



Tag Time

Materials:

None

Instructions:

Determine who will be "it" and the Cub Scouts can play these two different versions of "Tag."

Sitting Tag – Played like regular tag, but if you get tagged by 'it', then you sit in down and hold still. If you are able to reach and touch someone who has not yet been tagged, then they sit and you are back in the game.

Frozen Tag - if you're tagged by 'it' you freeze in whatever position you are in until you are rescued. Here's a twist on the "thawing" of a person - both of the person's hands have to be tapped before they are not frozen.

Have the Cub Scouts come up with their own version of "Tag."



Respect the Flag Closing

This is written to include Webelos Scouts that are working on the Building a Better World Adventure. Any Scouts can participate.

Webelos Scout #1: How do we show respect to the flag of the United States of America?

Webelos Scout #2: We fly the flag to show respect. We can fly it every day and we can fly it on special holidays such as Memorial Day, Flag Day and Independence Day.

Webelos Scout #3: We salute the flag to show respect. We can salute the flag when we are in uniform. If we are not in uniform we show respect by putting our right hand over our heart.

Webelos Scout #4: We take care of the flag to show respect. We fold the flag carefully to show respect. We also make sure to never let the flag touch the ground.

Webelos Scout #5: We retire old flags to show respect. When a flag is worn out beyond repair, we burn it completely on a modest size fire as part of a ceremony.

Webelos Scout #6: May we always show respect to our country, by respecting our country's flag.



Respect the Flag Closing Word Strips

Webelos Scout #1: How do we show respect to the flag of the United States of America?

Webelos Scout #2: We fly the flag to show respect. We can fly it every day and we can fly it on special holidays such as Memorial Day, Flag Day and Independence Day.

Webelos Scout #3: We salute the flag to show respect. We can salute the flag when we are in uniform. If we are not in uniform we show respect by putting our right hand over our heart.

Webelos Scout #4: We take care of the flag to show respect. We fold the flag carefully to show respect. We also make sure to never let the flag touch the ground.

Webelos Scout #5: We retire old flags to show respect. When a flag is worn out beyond repair, we burn it completely on a modest size fire as part of a ceremony.

Webelos Scout #6: May we always show respect to our country, by respecting our country's flag.