Cub Scout Den Meeting Outline

Month: **December** Week: **1**

Point of the Scout Law: Cheerful

	Tiger	Wolf	Bear	Webelos	Arrow of Light
Before the	Gather materials for	Gather materials for	Gather materials for	Gather materials for	Gather materials for
Meeting	gathering and other	gathering and other	gathering and other	gathering and other	gathering and other
	activities, games and	activities, games and	activities, games and	activities, games and	activities, games and
	have home assignments	have home assignments	have home assignments	have home assignments	have home assignments
	(if any) ready.	(if any) ready.	(if any) ready.	(if any) ready.	(if any) ready.
Gathering		V	/intry House – color by numb	per	
Opening		,	What Are We Full Of? Openir	ng	
Activities/Project			Make a New Game		
Game/Song			Play the New Game		
Business	My Family's	Duty to God Footsteps	Fellowship and Duty to	Duty to God and You	Duty to God in Action
items/Take home	Duty to God		God		
Closing			A Scout is Cheerful Closing		
After the meeting					

Materials:

Gathering: copies of Wintry House, markers/crayons

Opening: flag, posters for opening

Project/Activity: instructions, paper, pencils, balls Game/Song: dependent upon game creation

Closing: none

Home assignments: See home assignment sheets

Advancement:

Tiger - Games Tigers Play 2, 3; My Family's Duty to God

Wolf – Duty to God Footsteps; Running with the Pack 4

Bear – Fellowship and Duty to God

Webelos – Duty to God and You; Castaway 2c,d,e

Arrow of Light – Duty to God in Action; Castaway 2c,d,e

Wintry House



1 = light blue

6 = black

2 = light gray

7 = light green

3 = gray

8 = dark green

4 = brown

5 = yellow

What Are We Full Of? Opening

Materials:

6 posters with the letters C, H, E, E, and R (one on each poster) with one poster with "FUL" on it.

7 Cub Scouts are needed to hold up posters as Cubmaster or den leader calls the letters.

Cubmaster or den leader: Give me a C! (A Scout holds up a poster, prompting the audience to yell, "C!")

Cubmaster: Give me an H! (The next poster goes up, etc)

Cubmaster: Give me an E!

Cubmaster: Give me another E!

Cubmaster: Give me an R!

Cubmaster: What are we full of? (The audience yells "Cheer" when the poster


with "FUL" goes up.)


[This can be repeated multiple times – slower, faster, louder, softer, etc.]

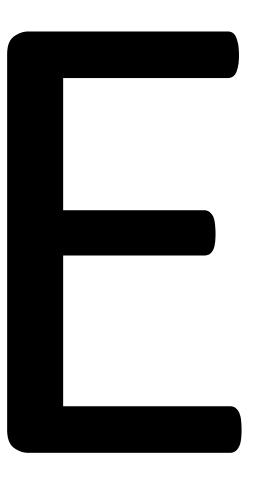
Cubmaster: We are full of Cheer. We are cheerful!


Let's start off our meeting with the Pledge of Allegiance and with the Scout Oath and Law.














Make Up and Play a New Game

Materials:

Paper

Pencils

Tennis balls or other balls

Instructions:

Lead the group in the following discussion –

What are your favorite games to play with other people that are NOT electronic games?

[Relay games, team games – baseball, kickball, etc, individual games – marbles, etc, thinking games, games using a ball, running games, etc]
Why do you like these kinds of games? [Answers will be varied.]

Instructions to Cub Scouts:

Today in small groups, you are going to make up your own game. You will need to decide what the rules will be and what you will need to play the game. Will you need a ball? How many people can play the game?

We have some paper and pencils here that you can use to write your ideas down.

Think about it – will it be a relay game or a type of catch or will it be something else?

Once your group has decided on this new game, then you need to play the game!

[At this point, divide the Cub Scouts into groups of 8-10 Cub Scouts and let them begin to create their new games. Pass out the paper and pencils to the Cub Scouts as well. After 10 minutes, tell them that they need to finish up writing the rules in a few minutes. After they've been divided into groups 15 minutes, make sure that they are playing the games that they created.]

Note: If Webelos Scouts want this requirement to count for the Castaway Elective Adventure, they will need to make sure that they write down their new game's rules, give the game a name and teach it to someone else.



A Scout is Cheerful Closing

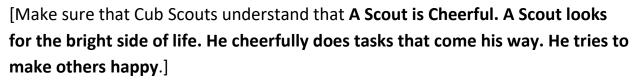
Materials:

None

Cubmaster or Den leader:

Do you know what it means to be cheerful? [Scouts will have some perfect answers to this question.]

Is it always easy to be cheerful? When is it difficult to be cheerful?



We've had a great day today. Keep your smiles and have a great day, Cub Scouts!



Name		
December We	eek 1	
Home Assignn	nent – Tiger	
My Family's Dut	ty to God Adver	nture:
Complete requir	ement 1 and at	least two from
requirements 2-	4.	
1. With you	ur adult partner	, find out what duty
to God means to	your family.	
2. Find out	what makes ea	ch member of your
family special.		
3. With you	ur family, make	a project that
shows your fami	ily's beliefs abo	ut God.
4. Participa	ate in a worship	experience or
activity with you	ır family.	
Akela's OK	Date	

Name		
December We	eek 1	
Home Assignr	nent – Tiger	
My Family's Du	ty to God Adventure:	
Complete requi	rement 1 and at least two from	
requirements 2-	4.	
1. With yo	ur adult partner, find out what o	duty
to God means to	your family.	
2. Find out	what makes each member of y	our
family special.		
3. With yo	ur family, make a project that	
shows your fam	ily's beliefs about God.	
4. Participa	ate in a worship experience or	
activity with you	ur family.	
Akela's OK	Date	

December Week 1 Home Assignment – Wolf Duty to God Footsteps Adventure: Complete requirements 1 and 2.
Duty to God Footsteps Adventure: Complete requirements 1 and 2.
Complete requirements 1 and 2. 1. Do both of these:
1. Do both of these: a. Visit a religious monument or site where people might show reverence. b. Create a visual display of your visit with your den or your family, and show how it made you feel reverent or helped you better understand your duty to God. 2. Complete 2a and at least two of requirements 2b-2d. a. Give two ideas on how you can practice your duty to God. Choose one, and do it for a week.
a. Visit a religious monument or site where people might show reverence. b. Create a visual display of your visit with your den or your family, and show how it made you feel reverent or helped you better understand your duty to God. 2. Complete 2a and at least two of requirements 2b-2d. a. Give two ideas on how you can practice your duty to God. Choose one, and do it for a week.
show reverence. b. Create a visual display of your visit with your den or your family, and show how it made you feel reverent or helped you better understand your duty to God. 2. Complete 2a and at least two of requirements 2b-2d. a. Give two ideas on how you can practice your duty to God. Choose one, and do it for a week.
b. Create a visual display of your visit with your den or your family, and show how it made you feel reverent or helped you better understand your duty to God. 2. Complete 2a and at least two of requirements 2b-2d. a. Give two ideas on how you can practice your duty to God. Choose one, and do it for a week.
your family, and show how it made you feel reverent or helped you better understand your duty to God. 2. Complete 2a and at least two of requirements 2b-2d. a. Give two ideas on how you can practice your duty to God. Choose one, and do it for a week.
you better understand your duty to God. 2. Complete 2a and at least two of requirements 2b-2d. a. Give two ideas on how you can practice your duty to God. Choose one, and do it for a week.
2. Complete 2a and at least two of requirements 2b-2d. a. Give two ideas on how you can practice your duty to God. Choose one, and do it for a week.
a. Give two ideas on how you can practice your duty to God. Choose one, and do it for a week.
b. Read a story about people or groups of people who came to America to enjoy religious freedom.
c. Learn and sing a song that could be sung in reverence before or after meals or one that gives encouragement, reminds you of how to show reverence, or demonstrates your duty to Good. Offer a prayer, meditation, or reflection with your
family, den or pack.
Akela's OK Date

Name
December Week 1
Home Assignment – Wolf
Outy to God Footsteps Adventure:
Complete requirements 1 and 2.
1. Do both of these:
a. Visit a religious monument or site where people might
show reverence.
b. Create a visual display of your visit with your den or
your family, and show how it made you feel reverent or helped
you better understand your duty to God.
2. Complete 2a and at least two of requirements 2b-2d. a. Give two ideas on how you can practice your duty to God. Choose one, and do it for a week. b. Read a story about people or groups of people who came to America to enjoy religious freedom.
c. Learn and sing a song that could be sung in reverence
pefore or after meals or one that gives encouragement, reminds you of how to show reverence, or demonstrates your duty to God. Offer a prayer, meditation, or reflection with your
amily, den or pack.
Akela's OK Date

Name
December Week 1
Home Assignment – Bear
Fellowship and Duty to God Adventure:
Do either requirements 1 OR requirement 2.
1. Earn the religious emblem of your faith.
2. Complete 2a and at least two of requirements 2b-2d.
a. Working with a parent or guardian, spiritual advisor or
religious leader, provide service to help a place of worship or
spiritual community, school, community organization, or
chartered organization that puts into practice your ideals of duty
to God and strengthens your fellowship with others
b. Identify a person whose faith and duty to God you
admire, and discuss this person with your family.
c. Make a list of things you can do to practice your duty to
God as you are taught in your home or place of worship or
spiritual community. Select two of the items and practice them
for two weeks.
d. Attend a religious service, den or pack meeting worship
service, or time of family reflection and discussion about your
family's beliefs.
Akela's OK Date

Name
December Week 1
Home Assignment – Bear
Fellowship and Duty to God Adventure:
Do either requirements 1 OR requirement 2.
1. Earn the religious emblem of your faith.
2. Complete 2a and at least two of requirements 2b-2d.
a. Working with a parent or guardian, spiritual advisor or
religious leader, provide service to help a place of worship or
spiritual community, school, community organization, or
chartered organization that puts into practice your ideals of duty
to God and strengthens your fellowship with others
b. Identify a person whose faith and duty to God you
admire, and discuss this person with your family.
c. Make a list of things you can do to practice your duty to
God as you are taught in your home or place of worship or
spiritual community. Select two of the items and practice them
for two weeks.
d. Attend a religious service, den or pack meeting worship
service, or time of family reflection and discussion about your
family's beliefs.
Akela's OK Date

Name
December Week 1
Home Assignment – Webelos
Duty to God and You Adventure:
Do either requirements 1 OR requirement 2.
1. Earn the religious emblem of your faith for Webelos
Scouts, if you have not already done so.
2. Complete at least three requirements 2a-2d.
a. Help plan, support, or actively participate in a service of
worship or reflection. Show reverence during the service.
b. Review with your family or den members what you have
learned about your duty to God.
c. Discuss with your family, family's faith leader, or other
trusted adult how planning and participating in a service of
worship or reflection helps you live your duty to God.
d. List one thing that will bring you closer to doing your
duty to God, and practice it for one month. Write down what you
will do each day to remind you.
Akela's OK Date

Name
December Week 1
Home Assignment – Webelos
Duty to God and You Adventure:
Do either requirements 1 OR requirement 2.
1. Earn the religious emblem of your faith for Webelos
Scouts, if you have not already done so.
2. Complete at least three requirements 2a-2d.
a. Help plan, support, or actively participate in a service of
worship or reflection. Show reverence during the service.
b. Review with your family or den members what you have
learned about your duty to God.
c. Discuss with your family, family's faith leader, or other
trusted adult how planning and participating in a service of
worship or reflection helps you live your duty to God.
d. List one thing that will bring you closer to doing your
duty to God, and practice it for one month. Write down what you
will do each day to remind you.
Akela's OK Date

Name
December Week 1
Home Assignment – Arrow of Light
Duty to God in Action Adventure:
Do either requirements 1 OR requirement 2.
1. Earn the religious emblem of your faith for Webelos
Scouts, if you have not already done so.
2. Do requirement 2a and any two from requirements 2b-2e. a. With your parent, guardian, or religious or spiritual
leader, discuss and make a plan to do two things you think will
help you better do your duty to God. Do these things for a month. b. Discuss with your family how the Scout Oath and Scout
Law relate to your beliefs about duty to God.
c. For at least a month, pray or reverently meditate each day as taught by your family or faith community.
d. Read at least two accounts if people in history who have done their duty to God. (This can include family members and
·
ancestors.) List their names and how they showed their duty to God.
e. Under the direction of your parent, guardian, or spiritual
leader, do an act of service for someone in your family,
neighborhood, or community. Talk about your service with your
family and your Webelos den leader. Tell your family, den or den
leader how it related to doing your duty to God.
Akela's OK Date

Name
December Week 1
Home Assignment – Arrow of Light
Duty to God in Action Adventure:
Do either requirements 1 OR requirement 2.
1. Earn the religious emblem of your faith for Webelos
Scouts, if you have not already done so.
2. Do requirement 2a and any two from requirements 2b-2e.
a. With your parent, guardian, or religious or spiritual
leader, discuss and make a plan to do two things you think will
help you better do your duty to God. Do these things for a month.
b. Discuss with your family how the Scout Oath and Scout
Law relate to your beliefs about duty to God.
c. For at least a month, pray or reverently meditate each
day as taught by your family or faith community.
d. Read at least two accounts if people in history who have
done their duty to God. (This can include family members and
ancestors.) List their names and how they showed their duty to God.
e. Under the direction of your parent, guardian, or spiritual
leader, do an act of service for someone in your family,
neighborhood, or community. Talk about your service with your
family and your Webelos den leader. Tell your family, den or den
leader how it related to doing your duty to God.

Akela's OK Date