# **Cub Scout Den Meeting Outline**

Month: July Week: 1

Point of the Scout Law: Brave

|                   | Tiger                                    | Wolf                  | Bear                  | Webelos               | Arrow of Light        |  |  |  |  |
|-------------------|--|-----------------------|-----------------------|-----------------------|-----------------------|--|--|--|--|
| Before the        | Gather materials for                     | Gather materials for  | Gather materials for  | Gather materials for  | Gather materials for  |  |  |  |  |
| Meeting           | gathering and other                      | gathering and other   | gathering and other   | gathering and other   | gathering and other   |  |  |  |  |
|                   | activities, games and                    | activities, games and | activities, games and | activities, games and | activities, games and |  |  |  |  |
|                   | have home assignments                    | have home assignments | have home assignments | have home assignments | have home assignments |  |  |  |  |
|                   | (if any) ready.                          | (if any) ready.       | (if any) ready.       | (if any) ready.       | (if any) ready.       |  |  |  |  |
| Gathering         | Hidden Pictures: Backyard Barbeque       |                       |                       |                       |                       |  |  |  |  |
| Opening           | Stars Opening Ceremony                   |                       |                       |                       |                       |  |  |  |  |
| Games             | Stars & Stripes Game, Circle Stride Ball |                       |                       |                       |                       |  |  |  |  |
| Activity          | Star String                              |                       |                       |                       |                       |  |  |  |  |
| Business          | None                                     | None                  | None                  | None                  | None                  |  |  |  |  |
| items/Take home   |  |                       |                       |                       |                       |  |  |  |  |
| Closing           | Be Brave Closing                         |                       |                       |                       |                       |  |  |  |  |
| After the meeting |  |                       |                       |                       |                       |  |  |  |  |

#### **Materials:**

Gathering: copies of Hidden Pictures, pencils

Opening: opening cards

Games: Large playground ball

Activity: star templates to cut out and trace, red and blue construction paper, scissors, glue, yarn, markers/crayons

Closing: None

Home assignments: None

Copies: Advancement: Tiger - None

Hidden Pictures: Backyard Barbeque

Stars Opening Cards page 1

Bear – None

Stars Opening Cards page 2
Webelos – None


Star String Star template

Arrow of Light – None

# Hidden Pictures

# BACKYARD BAITBECTE

# Can you find these hidden objects?



# **Stars Opening Ceremony**

#### **Materials:**

Cards with the Cub Scout lines for each Cub Scout written on them

Cub Scout #1: When I look at the flag of red, white & blue,

**Cub Scout #2**: I think of the stars above me & you.

Cub Scout #3: I'll Do My Best in all that I try,

**Cub Scout #4**: As I reach for the stars way up in the sky.

Cub Scout #5: I'll do my duty to God & country too,

**Cub Scout #6**: and help other people in all that I do.

Cub Scout #7: Obey the laws of my family & pack,

**Cub Scout #8**: I'll keep reaching up & I'll never look back.

Cubmaster: Please join us in the Pledge of Allegiance and the Scout Oath and Law.





## Cub Scout #1:

Cub Scout #2:

I think of the stars above me & you.

When I look at the flag of red, white & blue,

**Cub Scout #3**:

I'll Do My Best in all that I try,

**Cub Scout #4:** 

As I reach for the stars way up in the sky.

# **Cub Scout #5**:

I'll do my duty to God & country too,

## **Cub Scout #6:**

and help other people in all that I do.

# Cub Scout #7:

Obey the laws of my family & pack,

#### Cub Scout #8:

I'll keep reaching up & I'll never look back.

### **Stars and Stripes Game**

#### **Materials:**

None

#### **Instructions:**

The object of the game is to see who can think of the most reds, whites, and blues, until only one player is left.

- 1. Have the Cub Scouts sit in a circle (leaders can play too).
- 2. Explain to the Cub Scouts that they are going to think of things that are red, white and blue in that order.
- 3. The first player has 5 seconds to name something that is red. If the player cannot think of anything in 5 seconds, then they leave the circle (they can just scoot back). The second player then has 5 seconds to name something that is white. If they cannot think of something that is white, then they leave the circle. The third player has 5 seconds to name something that is blue, etc.
- 4. The game continues with players naming items in order red, white and blue. The player that is left in the circle wins the game.

#### Variations:

The time limit can be changed from 5 seconds to 10 seconds... whatever fits the ability of your Scouts. Players could also get more than one chance to miss a word before having to leave the circle.

You could also play a "practice" round before starting the real game.

#### **Circle Stride Ball**

#### **Materials:**

Volleyball or similar sized ball

#### **Instructions:**

Players stand in a circle with their feet spread apart touching the feet of the players on either side. The player who is "it" stands in the center with a ball. He tries to roll the ball out of the circle between the feet of any of the players. The players may only use their hands to stop the ball and may not move their feet.



If the ball rolls out of the circle, the person who allowed the ball to go through becomes "it".

# **Star String**

#### **Materials:**

Construction paper – 1 sheet red, 1 sheet blue Star template (2 templates per sheet) Markers/Crayons String/Yarn – 3 feet per Cub Scout Glue

#### **Instructions:**


1. Using the star template as a pattern, cut out as many other stars as you can from the red and blue construction paper.



2. Decorate the stars however you would like to decorate them.




3. Glue the stars to the string by folding the tip of one of the star points over the string.





4. Use your star string as a decoration once the stars have dried.



# **Be Brave Closing**

| 1 | M | 1 | + | _ | ri | 1 | ı | _ |   |
|---|---|---|---|---|----|---|---|---|---|
| ı | V | а | L | e | П  | а | ı | 5 | - |

None

**Cubmaster or den leader: (lead this discussion)** 

When something is difficult or scary to do, you have to sometimes be brave in order to do it. A Scout can face danger even if he is afraid. He stands up for what is right even if others laugh at him.

You are being brave when -

You have courage to tell the truth.

You are not scared to help someone who needs first aid.

You stand up for your friends should someone ever make fun of them.

You are kind to someone who isn't always kind to you.

Remember to be brave.

Have a great week, Cub Scouts!